



15A, 600V - 1000V Standard Bridge Rectifier

FEATURES

- Ideal for printed circuit board
- High surge current capability
- UL Recognized File # E-326243
- RoHS Compliant
- Halogen-free according to IEC 61249-2-21

APPLICATIONS

- Switching mode power supply (SMPS)
- Adapters
- TV
- Monitor

MECHANICAL DATA


- · Case: GBU
- Molding compound meets UL 94V-0 flammability rating
- Terminal: Matte tin plated leads, solderable per J-STD-002
- Meet JESD 201 class 1 whisker test
- Polarity: As marked
- Weight: 3.96g (approximately)

KEY PARAMETERS					
PARAMETER	AMETER VALUE				
l _F	15	Α			
V_{RRM}	600 - 1000	V			
I _{FSM}	220	Α			
T _{J MAX}	150	°C			
Package	GBU				
Configuration	Quad				









PARAMETER		SYMBOL	GBU1505	GBU1506	GBU1507	UNIT
Marking code on the device			GBU1505	GBU1506	GBU1507	
Repetitive peak reverse voltage		V_{RRM}	600	800	1000	V
Reverse voltage, total rms value		V _{R(RMS)}	420	560	700	V
Forward current		I _F	15			Α
Surge peak forward current single half sine-wave	t = 8.3ms		220			- A
superimposed on rated load per diode	t = 1.0ms	I _{FSM}	600			
Rating of fusing (t<8.3ms)		l ² t	200			A ² s
Junction temperature		T _J	- 55 to +150			°C
Storage temperature		T _{STG}	- 55 to +150			°C

THERMAL PERFORMANCE						
PARAMETER	SYMBOL	TYP	UNIT			
Junction-to-lead thermal resistance	R _{eJL}	1.5	°C/W			
Junction-to-ambient thermal resistance	R _{eJA}	7.5	°C/W			
Junction-to-case thermal resistance	R _{eJC}	1.0	°C/W			

Thermal Performance Note: Mounted on Heat sink with 4" x 6" x 0.25" Al -Plate.

ELECTRICAL SPECIFICATIONS (T _A = 25°C unless otherwise noted)					
PARAMETER	CONDITIONS	SYMBOL	TYP	МАХ	UNIT
Forward voltage per diode ⁽¹⁾	$I_F = 7.5A, T_J = 25^{\circ}C$	V _F	0.93	-	V
	I _F = 15A, T _J = 25°C		1.00	1.10	V
	I _F = 7.5A, T _J = 125°C		0.82	-	V
	I _F = 15A, T _J = 125°C		0.92	-	V
Reverse current @ rated V _R per diode ⁽²⁾	T _J = 25°C		-	5	μΑ
	T _J = 125°C	I _R	-	500	μA
Junction capacitance per diode	1MHz, V _R = 4.0V	CJ	79	-	pF

Notes:

- 1. Pulse test with PW = 0.3ms
- 2. Pulse test with PW = 30ms

ORDERING INFORMATION					
ORDERING CODE ⁽¹⁾	PACKAGE	PACKING			
GBU150x	GBU	20 / Tube			

Notes:

1. "x" defines voltage from 600V(GBU1505) to 1000V(GBU1507)



CHARACTERISTICS CURVES

 $(T_A = 25^{\circ}C \text{ unless otherwise noted})$

Fig.1 Forward Current Derating Curve

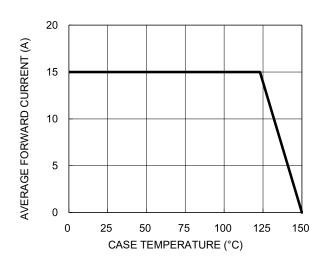


Fig.3 Typical Reverse Characteristics

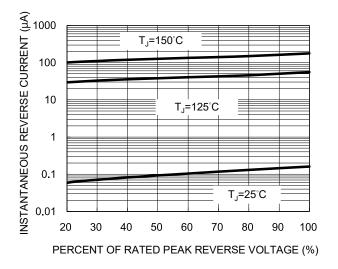


Fig.2 Typical Junction Capacitance

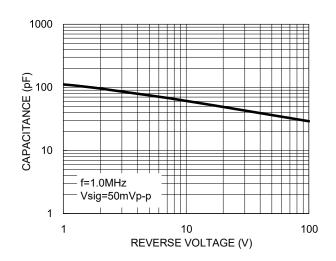
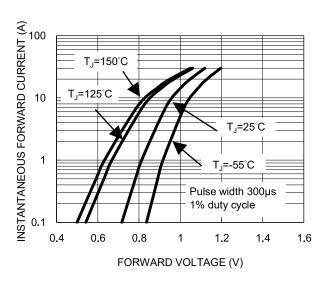


Fig.4 Typical Forward Characteristics



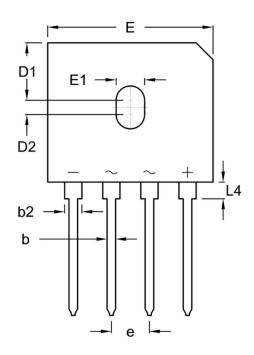
Version: A2010

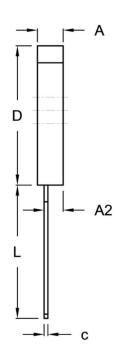
3



PACKAGE OUTLINE DIMENSIONS

GBU





DIM.	Unit (mm)		Unit (inch)		
Dilvi.	Min.	Max.	Min.	Max.	
Α	3.30	3.56	0.130	0.140	
A2	2.40	2.66	0.094	0.105	
b	1.02	1.27	0.040	0.050	
b2	2.06	2.54	0.081	0.100	
С	0.46	0.56	0.018	0.022	
D	18.30	18.80	0.720	0.740	
D1	7.40	7.90	0.291	0.311	
D2	1.65	2.16	0.065	0.085	
Е	21.80	22.30	0.858	0.878	
E1	3.50	4.10	0.138	0.161	
е	4.83	5.33	0.190	0.210	
L	17.50	18.00	0.689	0.709	
L4	1.91	2.54	0.075	0.100	

MARKING DIAGRAM



P/N = Marking Code G = Green Compound

YWW = Date Code F = Factory Code



Taiwan Semiconductor

Notice

Specifications of the products displayed herein are subject to change without notice. TSC or anyone on its behalf, assumes no responsibility or liability for any errors or inaccuracies.

Purchasers are solely responsible for the choice, selection, and use of TSC products and TSC assumes no liability for application assistance or the design of Purchasers' products.

Information contained herein is intended to provide a product description only. No license, express or implied, to any intellectual property rights is granted by this document. Except as provided in TSC's terms and conditions of sale for such products, TSC assumes no liability whatsoever, and disclaims any express or implied warranty, relating to sale and/or use of TSC products including liability or warranties relating to fitness for a particular purpose, merchantability, or infringement of any patent, copyright, or other intellectual property right.

The products shown herein are not designed for use in medical, life-saving, or life-sustaining applications. Customers using or selling these products for use in such applications do so at their own risk and agree to fully indemnify TSC for any damages resulting from such improper use or sale.